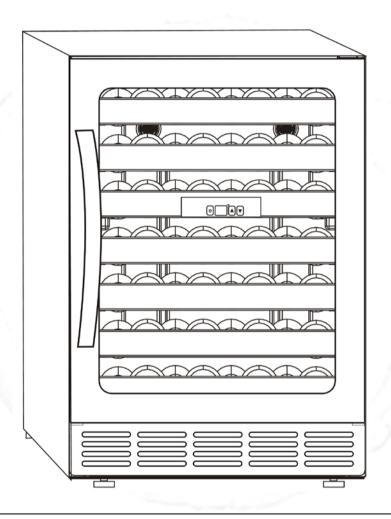
Vinotemp

A PROUD HERITAGE OF EXPERIENCE & QUALITY



50 BOTTLE SEAMLESS WINE COOLER VT-50SD-SB

OWNER'S MANUAL

YOUR WINE CELLAR

This unit can be used for storage and/or service. The unit has a glass door and soft interior light to elegantly display your wine.

SERVING WINES

Storing wines at the proper temperature is important. To preserve them as long as possible, wine should be stored at approximately 55° Fahrenheit. However, the chart below suggests the optimal drinking temperature for the different styles of wine.

°C	°F	Wine Style
19	66	Armagnac, Brandy, Cognac
18	64	Full Bodied Red wines, Shiraz
17	62	Tawny Port
15	59	Medium Bodied Red Wines
14	57	Amontillado Sherry
13	55	Light Bodied Red Wines
12	54	Full Bodied White Wines
11	52	Medium Bodied White Wines
10	50	Rosé, Light Bodied White Wines
9	48	Vintage Sparkling
8	46	Fino Sherry
7	45	Non Vintage Sparkling

General Operating Instructions

Remove all external and internal packaging from your wine cooler. Be sure that all parts have been included before discarding any packaging materials. You may want to keep the box and packing materials for use at a later date.

Upon receipt and inspection of unit, the supply cord must be replaced if it is damaged. Contact our customer service at 1-800-777-8466 or info@vinotemp.com.

- Let the unit rest UNPLUGGED for 24 hours once you have it placed in your home.
- Please fully read the instruction manual.
- Save these instructions.

Please read and follow all safety rules and operating instructions before using.

To register your product, visit:
http://www.vinotemp.com/Warranty.aspx
Register your warranty within 10 days of receiving the unit.
Please be sure to retain your proof of purchase.



Table of Contents

IMPORTANT SAFETY INSTRUCTIONS	6
ELECTRICAL CONNECTION	
PARTS AND SPECIFICATIONS	7
OPERATING INSTRUCTIONS	8
TEMPERATURE CONTROL	8
WINE RACK REMOVAL/INSTALLATION	9
CARE AND MAINTENANCE	9
TROUBLESHOOTING GUIDE	1C
TERMS OF SALE AND WARRANTY	11
SERVICE & IMPORTANT NOTICE	

IMPORTANT SAFETY INSTRUCTIONS

When using an electrical appliance, basic precautions should be followed to reduce the risk of fire, electric shock, and personal injury.

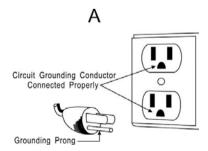
- Use this appliance only as described in this manual. Other uses are not recommended, as it may cause fire, electric shock, or personal injury.
- This product is intended for household and commercial use.
- To protect against electric shock, do not immerse unit, plug, or cord in water or other liquids.
- Keep away from children.
- Unplug from the outlet when not in use, when moving from one location to another or before cleaning.
- To disconnect the appliance, grip the plug and pull it from the wall outlet.
 Never pull by the cord.
- Do not operate the appliance in the presence of explosive and/or flammable fumes.
- Do not place the appliance or any of its parts near an open flame or other heat generating appliances.
- Do not operate the appliance with a damaged cord or plug. If the product malfunctions, or if it is dropped or damaged in any manner, do not use.
- Place the unit on a dry level surface.
- Unit is not designed for use in a garage or basement.
- Do not operate if the housing is removed or damaged.
- A loose fit between the AC outlet (receptacle) and plug may cause overheating and a distortion of the plug. Contact a qualified electrician to replace a loose or worn outlet.
- This appliance is designed for built-in (fully recessed) or freestanding installation
- The wine cellar is intended for use in a controlled ambient location such that the ambient temperature does not exceed 90°F (32°C).
- Locate the unit away from direct sunlight and sources of heat (stove, heater, radiator, etc.). Direct sunlight will affect/alter the exterior color of the appliance.

WARNING: To reduce the risk of fire, electric shock, or personal injury, always unplug or disconnect the appliance from the power supply before servicing.

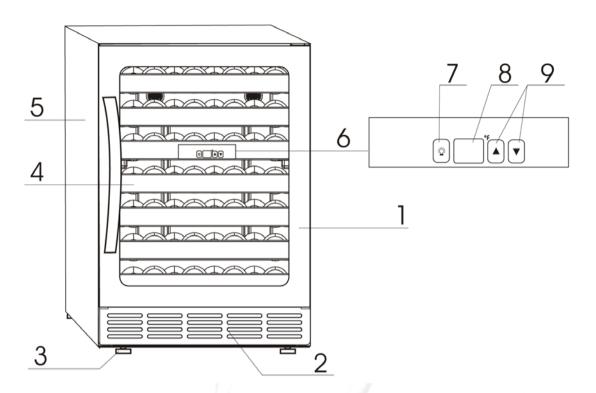
ELECTRICAL CONNECTION

For your protection, this unit should be properly grounded. The unit is equipped with a 3-conductor cord set that has a molded 3-prong grounding-type plug, and should be used in combination with a properly connected grounding-type outlet as shown in figure A.

It is not recommended to use this wine cooler with an extension cord or power board. Please ensure that the appliance is plugged directly into the electrical outlet.



PARTS AND SPECIFICATIONS



- 1. Glass Door
- 2. Exhaust Grill
- 3. Adjustable leveling legs
- 4. Shelf
- 5. Body

- 6. Control Panel
- 7. Light ON/OFF Button
- 8. LED Indicator
- 9. Temperature Adjustment

Product Number	VT-50SD-SB
Туре	1 temp.
Bottle Capacity	Approx. 50
Voltage	115V
Frequency	60Hz
Input power	130W
Power consumption	2.0 kWh/24h
Cooling system	R134a
Temperature control range	45°F – 65°F
Ambient temperature	< 90°F
Net weight	153.9 lbs
Gross weight	160.5 lbs
Product dimensions (WxDxH)	23.8" x 22.7" x 34.3"
Package dimensions (WxDxH)	25.59" x 26.38" x 39.98"

^{*}Note: This wine cooler is designed to store up to 50 standard Bordeaux 750 ml bottles. Storing large and/or oddly shaped bottles (including champagne and sparkling wine bottles) will decrease the capacity of your wine cooler.

OPERATING INSTRUCTIONS

- 1. Place your wine cellar on a flat surface that is strong enough to support the unit when fully loaded.
- 2. This wine cellar is designed to be built-in (fully recessed) or freestanding.
- 3. Do not place heavy objects on top of the unit.
- 4. Do not place the unit in a moist place or display in direct sunlight.
- 5. Do not place the unit next to a major appliance that emits large amounts of heat, such as a dishwasher, microwave, toaster oven, oven or barbecue, etc.
- 6. Do not plug unit into the same outlet as a refrigerator or microwave.
- 7. The unit's cooling system operates efficiently with an ambient temperature of less than 90°F (32°C). Do not install in a garage or basement.
- 8. Gently place/slide the racks in the wine cellar.
- 9. Determine the best setting to use: refer to the temperature guides for appropriate serving (see page 2). An easy reference guide for serving temperatures can also be found on the doors interior.
- 10. Place bottles inside the cooler.
- 11. Plug the power cord into a standard electrical outlet.

IMPORTANT: When using the wine cellar for the first time, allow at least 24 hours for the internal temperature to adjust properly. Make sure there are at least 3 to 5 bottles in the unit.

ALWAYS REMOVE ALL BOTTLES BEFORE MOVING THE WINE CELLAR

TEMPERATURE CONTROL

Important note: In order to operate efficiently, wine cellars should be in an environment with an ambient temperature of less than 90°F (32°C).

Setting the temperature control (presets):

For your convenience, the wine cellar is programmed at the average storing temperature. The temperature pre-set by the manufacturer is 54°F (12°C), which the indicator will display. To change the preset temperature in the wine cellar, simply press the preset button until the desired number appears.

Setting the temperature control (manually):

You can also manually adjust the temperature. Simply press the DOWN button on the control panel to decrease the temperature and the UP button to increase the temperature inside the wine cellar. The temperature range is from $45^{\circ}F$ ($7^{\circ}C$) to $65^{\circ}F$ ($18^{\circ}C$).

The upper zone will be approximately $8 - 9^{\circ}F$ (4.4 - $5^{\circ}C$) warmer and the lower zone will be approximately $8 - 9^{\circ}F$ (4.4 - $5^{\circ}C$) cooler than the middle section. The fluctuation temperature display is normal. It is normal for the temperature display to fluctuate by roughly $-5^{\circ}F \sim 5^{\circ}F$ (-2.8°C ~ 2.8°C).

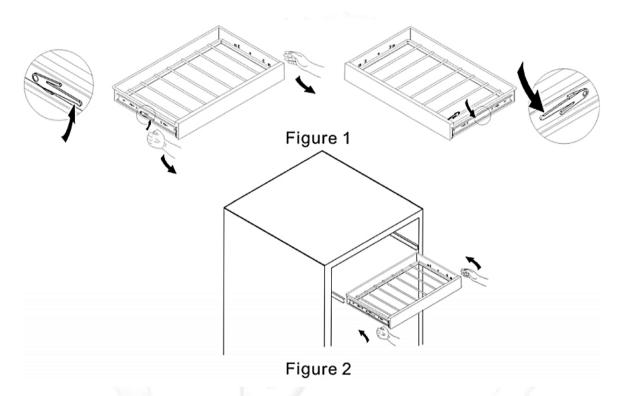


There is a warning alarm that will sound in 3 second intervals if the door is left open for more than 2 minutes.

WINE RACK REMOVAL/INSTALLATION

NOTE: To prevent damaging the door gasket, make sure to have the door open completely when pulling shelves out of the rail compartment.

- 1. Remove any bottles stored on the racks.
- 2. Pull the racks out flatly and press the button in each side. (See figure 1)
- 3. Push the racks into sliders. (See figure 2)



CARE AND MAINTENANCE

- · Always unplug the wine cellar before cleaning.
- Do not use benzene, scrubbing brushes or chemical cleaners as these will damage the unit.
- Use only a mild, nonabrasive cleanser to clean the exterior of the cabinet.
- Clean the stainless steel door and handle by wiping with a warm water and baking soda solution. The solution should be about 2 tablespoons of baking soda to a quart of water.
- Wash the racks with a mild detergent solution.
- Always dry all the parts with a clean, dry cloth before plugging the wine cellar back into the receptacle.

INACTIVITY

If the unit will be used for a period of less than three weeks, leave the cooler operating. If the period of inactivity is several months, remove all items and turn the unit off. Clean and dry the interior thoroughly. Leave the door open slightly to prevent and possible moisture build-up.

TROUBLESHOOTING GUIDE

You can solve many common wine cellar problems easily, saving you the cost of a possible service call. Try the suggestion below to see if you can solve the problem before contacting Vinotemp at info@vinotemp.com.

PROBLEM	POSSIBLE CAUSE
Wine cooler does not operate	 The unit may not be plugged in to the wall outlet. Make sure the wall outlet is functioning properly. Test it by plugging in another appliance into the same outlet.
Fan is always running	 This is simply a function of the cooling system. The lower the temperature setting, the more the fan will run. If the room is warmer than 90°F (32°C), it will run more. The unit has been designed to run continuously when operating at the lower temperatures.
Unit has no power	 Check the wall outlet for power. Make sure the outlet is not controlled by a wall switch.
The interior temperature does not seem correct	 Make sure the cooling vents are not obstructed. The room may be too hot. If the ambient temperature is 90°F (32°C) or higher, the unit can have difficulty chilling adequately on the white wine setting. When using the unit for the first time, it can take up to 24 hours to reach the desired temperature.
Vibrations	Check to assure that the wine cooler is level.

Power is on, but the unit will not cool	 Make sure there are at least 3 to 5 bottles in the unit. Allow at least 24 hours for the internal temperature to adjust. If the room temperature is above 90°F (32°C), the unit will not get below 51°F (11°C). Humidity does not affect the cooling ability of the unit. To achieve accurate temperature control, the unit should not be installed in any of the following locations: In a sunny place In a room with poor air circulation such as a garage near another heat-producing appliance such as a dishwasher, over or refrigerator. With an outlet shared with a refrigerator, as the refrigerator will drain power from the wine cellar. In a cabinet or closet. Make sure the cooling vents are not obstructed.
The door will not close properly.	The wine cellar is not on a level surface.The racks are out of position.Some bottles inside the unit may be too long.

TERMS OF SALE AND WARRANTY

Vinotemp International ("Seller") and the person or entity that acquires these goods from Seller ("Purchaser") hereby fully agree to the following terms and conditions of the sale: Shipping fees are the responsibility of the Purchaser whether freight prepaid or freight collect. Seller assumes no responsibility for the goods sold to the Purchaser once the goods have left the Seller's premises, including, but not limited to, late delivery by the moving carrier, or for events caused by any difficulty carrier incurs in attempting to fit the goods into the Purchaser's place of business or residence due to the size of the goods or otherwise. Purchaser assumes all responsibility for delivery, payment of freight, access, measurement, installation, hook-up, wiring, moving and storage of the goods. The transportation of all goods is subject to the terms and conditions which the moving carrier imposes on Purchaser including, but not limited to, additional charges imposed per flight of stairs, and/or additional charges resulting from the carrier's inability to safely and/or adequately use the building elevator to lift the goods to an upper floor. Any claim for damages incurred during shipment by the carrier of the goods are insured and handled directly with the carrier and must be noted at time of delivery. Any damages due to manufacture defects will be handled directly with Vinotemp International, subject to the limited warranty.

All sales are final, and unless authorized in writing by the Seller, Purchaser may not return the goods, under any circumstance. If Purchaser refuses to accept the goods, under any circumstance, the Purchaser is liable for the return and cost of freight both ways, and if Seller does take back the goods, there will be a restocking/service fee that is 35% of the purchase price of the goods. (Product must be in original packaging). Built-to-Order products (including Cabinets, Racking, and Accessories) are non-returnable. Purchaser must notify Seller of non-conforming goods within four days of delivery, after which time all goods are deemed accepted. If an order has been placed and production has started, cancellation of your order will be a 15% charge. If Purchaser tenders payment with a check that has insufficient funds (NSF), or stops payment on a check or credit card for any reason, Purchaser agrees to pay for all costs associated with the Seller's collection or litigation of such a claim, including without limitation extra damages, court costs and attorneys' fees. Finance charges begin the date of invoice. Collection fees plus NSF fee of \$50 will be added to your invoice, which you agree to promptly pay. Title to the goods does not pass until payment is received in full by Seller and Seller retains a security interest in the goods until they are paid for in full. Statute of limitations must be handled in arbitration in the County of Los Angeles.

LIMITED WARRANTY: Seller warrants that the goods will be free of defects in materials and workmanship as follows: Furniture style (wood) wine cabinets made in the U.S.: all cooling unit parts for a period of 5 (five) years; cabinetry and labor (uninstalled) for a period of 12 (twelve) months from date of sale. For the metal cabinet wine units: parts and labor for cooling system and cabinetry for a period of 12 (twelve) months from date of sale. Thermoelectric Units: 90 (ninety) days from the date of sale (including Wine Coolers, Beer Dispensers, Humidor, Portofino Wood Cellars, and Refrigerators). Wine-Mate Split Systems and installed products are parts only for 1 year, no labor. Other Wine-Mate Cooling Systems are 5 years parts, 1 year labor. Wine Accessories and Racking Systems are not warranted. There is no warranty on parts purchased separately. Removal and re-installation of unit is not included in warranted labor. Purchaser's exclusive remedy is limited, at Seller's option; to repair or replace defective part[s] with either new or factory reconditioned part[s]. Purchaser is responsible for shipping the unit pre-paid to designated facility and Seller will pay return shipping charges in the continental United States for items repaired under warranty within 12 (twelve) months from date of sale. Since the natural variation in texture, density, grain, color, tone and shade of wood is unavoidable; Seller does not guarantee the texture, color, tone or shade of the wood: nor does seller guarantee the colorfastness of wood or against peeling, chipping, cracking or scratching. Note: Unfinished wood is subject to warping; all wood surfaces must be preaproved before providing parts free of charge. This limited warranty does not cover damage due to such things as accident, misuse, abuse, mishandling, neglect, acts of God, fires, earthquakes, floods, high winds, government, war, riot or labor trouble, strikes, lockouts, delay of carrier, unauthorized repair, or any other cause beyond the control of the Seller, whether

warranted.)

For Non-New Units (Scratch & Dent/Refurbished/Floor Models), warranty for compressor units is 90 days from your dated invoice and 30 days for thermoelectric units (parts for function only, not cosmetic defects). These units are refurbished and sold as is; Purchaser assumes risks to the quality and performance of goods and assumes the costs of all necessary service or repair not covered herein.

For Element Grills (via Element Products LLC), grills have a 1 year comprehensive parts warranty on entire product. Three years limited parts warranty covering the stainless burner and a thirty day limited parts warranty on grill accessories. If grill is defective and unused plus all packaging and parts are intact, we will either replace the grill or provide service to repair the grill. Returned product must accompany all original packaging and parts and is subject to our 35% restocking fee (and freight both ways).

With Wine-Mate products, if the customer calls and the product is "defective", you must obtain a letter from your qualified refrigeration technician at the customers cost, to verify that the unit was installed properly, with proper ventilation and the unit is truly malfunctioning due to manufacture defect.

Purchaser understands and acknowledges that the goods sold here are wine cellars, cigar humidors, and/or other similar units which house wine or cigars. Purchaser assumes all risk of using these units, including risk of spoilage, humidity variations, temperature variations, leaks, fire, water damage, mold, mildew, dryness and similar and any other perils that might occur.

Seller is not responsible for incidental or consequential damages, and there are no warranties, expressed or implied, which extend beyond the Limited Warranty described above. The implied warranties of merchantability and of fitness for a particular purpose are hereby expressly disclaimed. Some states do not allow the exclusion of incidental or consequential damages, or a waiver of the implied warranties of fitness and/or merchantability, so the above limitations may not apply to you. This warranty gives you specific legal rights and you may also have other rights which vary from state to state. Seller disclaims any indemnification for claims of infringement of any intellectual property of protectable nature. In the event of any dispute between Seller and Purchaser arising out of or relating to these terms and conditions or to the goods sold generally, Purchaser must first file a written claim with Seller within ten days of the occurrence giving rise to the claim and wait an additional thirty days for a response before initiating any legal action. The sale and all terms are subject to California law. Any legal proceeding arising out of or relating to these terms and conditions or to the goods sold generally shall be brought solely and exclusively in the County of Los Angeles. In no event may Purchaser initiate any legal proceeding more than six months after the occurrence of the event giving rise to the dispute.

The above terms and conditions are the only ones governing this transaction and Seller makes no oral representations of any kind. These Terms and Conditions can only be modified in writing, signed by both Purchaser and Seller. 05/12

SERVICE & IMPORTANT NOTICE

Upon receipt and inspection of unit, the supply cord must be replaced if it is damaged. Contact our customer service at 1-800-777-8466 or info@vinotemp.com.

The manufacturer has a policy of continuous improvement on its products and reserves the right to change materials and specifications without notice.

WARNING:

Please do not place the unit within reach of children. For adult use only.

Contact **info@vinotemp.com** with any questions or visit: www.vinotemp.com

Vinotemp.

17621 S. Susana Road Rancho Dominguez, CA 90221 www.vinotemp.com

Vinotemp is a registered trademark of Vinotemp International. All products, features, and services are subject to change without notice. We cannot guarantee the accuracy of the contents of this document. We disclaim liability for errors, omissions, or future changes.

© 2012 Vinotemp International. All rights reserved.